
White Kitten

Ann Logan http://www.cross-stitch-pattern.net



This kit was designed and created on StitchCraft software http://www.stitchcraft.info

Key

Color	Symbol	Cat No.	Brand	Type	Stitches	Skeins
	\times	3756	D.M.C.	Stranded Cotton	220	0.2
		3813	D.M.C.	Stranded Cotton	138	0.1
	0	501	D.M.C.	Stranded Cotton	78	0.1
		369	D.M.C.	Stranded Cotton	110	0.1
	U	3348	D.M.C.	Stranded Cotton	110	0.1
	^	704	D.M.C.	Stranded Cotton	912	0.5
	%	703	D.M.C.	Stranded Cotton	802	0.5
	∇	906	D.M.C.	Stranded Cotton	170	0.1
	S	905	D.M.C.	Stranded Cotton	133	0.1
	*	934	D.M.C.	Stranded Cotton	89	0.1
	L	746	D.M.C.	Stranded Cotton	326	0.2
	T	951	D.M.C.	Stranded Cotton	172	0.1
		3770	D.M.C.	Stranded Cotton	244	0.2
	<	950	D.M.C.	Stranded Cotton	52	0.1
	\rightarrow	712	D.M.C.	Stranded Cotton	835	0.5
	I	739	D.M.C.	Stranded Cotton	209	0.2
	Z	543	D.M.C.	Stranded Cotton	1253	0.7
	Н	3864	D.M.C.	Stranded Cotton	231	0.2
	•	Blanc	D.M.C.	Stranded Cotton	919	0.5
	N	3865	D.M.C.	Stranded Cotton	5867	3.2
	11	Ecru	D.M.C.	Stranded Cotton	1363	0.8
		822	D.M.C.	Stranded Cotton	118	0.1
	\cap	644	D.M.C.	Stranded Cotton	244	0.2
		3033	D.M.C.	Stranded Cotton	1155	0.7
		3782	D.M.C.	Stranded Cotton	99	0.1
	/	3866	D.M.C.	Stranded Cotton	58	0.1
	=	973	D.M.C.	Stranded Cotton	16	0.1
		842	D.M.C.	Stranded Cotton	977	0.6

Notes

Material Type: Aida Generic White

Sewing Count: 14/inch or 55/100mm

Design Size: 130 x 130 stitches

Sewn Design Size: 9.3 x 9.3 inches or 236 x 236 mm

Suggested Material Size: 15.2 x 15.2 inches or 386 x 386 mm

Stitch Style: Cross-stitch Using 2 strands

Below is a plan showing how the chart pages fit together. The page number is shown at the top left of each chart page.

A:1	B:1
A:2	B:2

Page 1 of 4 Position A:1

NNNNNNNNN			N N N N N N N N N N N N
N N N N N N N N N	<u> </u>	1 N N N N N N N N N N N N N N N N N N N	
	N N N N N N N N N N N N N N N N N N N		
N N N N N N N N N			1 1 1 1 1 1 1 1 1 1 1 1 1 1 1 1 1 1 1
	\ N N N N N N N N I I I I I I I I I I I		
N N N N N N N N N	N N N N N II		
	\		
	\		
N N N N N N N N N			
N N N N N N N N N			
	\\\\\\\\\\\\\\\\\\\\\\\\\\\\\\\\\\\\\\		
NNNNNNNNN	N N N N N N N Z D D Z Z Z Z Z J J J J J J J	770700000000010L0	
N N N N N N N N N	N N N N N N L L Z Z Z Z Z Z Z Z Z Z Z Z		<u> </u>
	\		
N N N N N N N N N	N X N N Z Z Z Z Z Z I 1 1 1 1 1 1 1 1 1 1 1 1 1 1 1 1 1 1 		
N N N N N N N N N N X	N X X X N N Z Z I I Z Z Z O 7 7 7 7 7 0 0 0 0 0 0 0 0 0 0 0 0 0 0		
NNXXXXNNXX		$\begin{array}{c ccccccccccccccccccccccccccccccccccc$	
N X X X X X X X X X X X X X X X X X X X		$\begin{array}{c ccccccccccccccccccccccccccccccccccc$	→ L → L L L L L L N N N N
N X X X X X N X X X N X X X X X X X X X		$\begin{array}{c ccccccccccccccccccccccccccccccccccc$	→ → → → → L L L L L L L L L L L
NXXXXNNNNX	X N X X	<u> </u>	\rightarrow \rightarrow \rightarrow \rightarrow \rightarrow \rightarrow \rightarrow \rightarrow \leftarrow \leftarrow
$\begin{array}{c ccccccccccccccccccccccccccccccccccc$	$\begin{array}{c ccccccccccccccccccccccccccccccccccc$	\[\begin{array}{c c c c c c c c c c c c c c c c c c c	→ → → → → → → → → → L L L L → \ \ → → → → → → → → → → → → → → → → →
	N N Z 1 1 1 1 1 1 0 0 0 0 1 Z Z I I I Z Z	$\begin{array}{c c} \hline \\ \hline $	
N X X X X X X X X X X X X X X X X X X X			$\begin{array}{c ccccccccccccccccccccccccccccccccccc$
$\times \times $		$\begin{array}{c ccccccccccccccccccccccccccccccccccc$	$\begin{array}{cccccccccccccccccccccccccccccccccccc$
$\times \times $	<u> </u>	.	
$\times \times $			$\begin{array}{c ccccccccccccccccccccccccccccccccccc$
$\times \times $			*
NNNXXXXXX	\times		* * Z Z N • H H 7 < < < <
N N N N N N X X X X			$\begin{array}{c ccccccccccccccccccccccccccccccccccc$
NNNNNNNNN	$ \begin{array}{c c} & \times & \mathbb{N} & \square & \mathbb{Z} & \mathbb{Z} & \mathbb{N} & \rightarrow & \rightarrow & \mathbb{Z} & \mathbb{Z} & \mathbb{Z} & \mathbb{T} & \mathbb{T} & \mathbb{H} & \mathbb{H} & \mathbb{H} & \mathbb{N} & \mathbb{N} \end{array} $	$ N N + + + \circ * + / $	$ N N N \bullet \bullet \bullet \bullet H * < Z Z Z$
			V N N N
N N N N N N N N N	V N N N N N N N N N N L \ \ T T T \ \ \ \		
	N N N N N N N N N N L Z Z T T \ \ \ \ \ \	$\rightarrow \rightarrow \rightarrow \rightarrow$ L L $\rightarrow \rightarrow \rightarrow$ L \rightarrow L N	VNNNNN
	N N N N N N N N N N L Z Z T T \ \ \ → → →	\rightarrow \rightarrow \land	\ \ \ \ \ \ \ \ \ \ \ \ \ \ \ \ \ \ \
N N N N N N N N N	<u> </u>	$ N N N N N N \rightarrow L L N \rightarrow \rightarrow \rightarrow \rightarrow L L L L$	
	A A A A A A A A A A		
N N N N N N N N N	√ ▲ ⋈ ⋈ ⋈ ⋈ ⋈ ⋈ ⋈ ⋈ ⋈ ⋈ ★ → ⋈ ⋈ ⋈ ⋈ ⋈ ⋈ ⋈ ⋈		
		N N N N N N N <mark> N </mark> N ♦ N	
N N N A N N N N N N N N N N N N N N N N			♦ N N N N N N N ● II Z Z Z Z
N N N N U X L N N N			◆ ◆ ◆ N N N N II II II II II T II II
N N N N N % ↑ N N N	N		$N \rightarrow N N L L L \rightarrow \rightarrow \rightarrow \rightarrow \rightarrow \rightarrow$
N N N N N % ↑ N N N N N N N N N N N N N			
N N N A N % ↑ N N	V ↑ N ▼ ↑ N N N ↑ ↑ U N A N 7 L L N ◆ ◆ ◆ ◆		
NNNANN%UNU	J		
N N A L N N V U U 1			• • • • • • • • • • • • • • • • • • •
$\begin{array}{c ccccccccccccccccccccccccccccccccccc$			→ N N N ◆ N ◆ A ◆ A ◆ A ◆ A ◆ A ◆ A ◆ A ◆

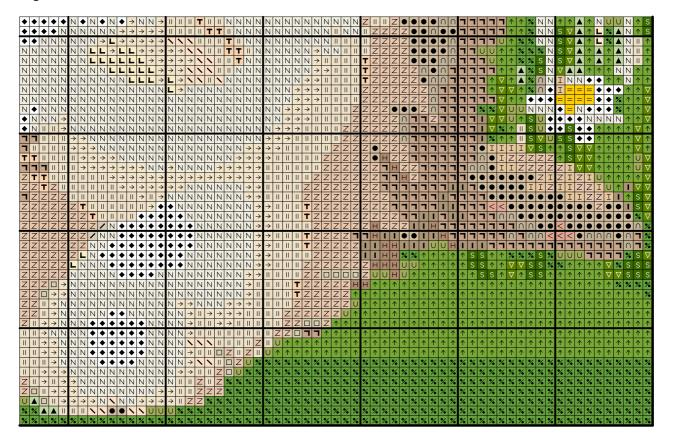
Page 2 of 4 Position B:1

	N N N N N N N N N N N N N N N N N N N		NNNNNNNNNN
	N N N N N N N N N N N N N N N N N N N	N II II II II II II II II II N N N N N	N N N N N N N N N N
			N N N N N N N N N N N N
	N N II II II II II II II II II		N N N N N N N N N N N N
			N N N N N N N N N N N N N N N
			N N N N N N N N N N N N
	Z		N N N N N N N N N N N N N N N N N N N
	$egin{array}{c c c c c c c c c c c c c c c c c c c $		N N N N N N N N N N N N N N N N N N N
0 0 0 0 0 0 0 0 0 0 0 0 0 0 0 0 0 0 0			N N N N N N N N N N N N N N N N N N N
			N N N N N N N N N N N N N N N N N N N
◆		 	
			
			N N N N N N N N N X
N N N N N N N N N N N N N N N Z Z Z Z Z		7 7 0 Z Z Z Z / / N N N N N N N N N N N N N N	
N N N N N N N L L L II Z Z Z Z → → II II T			
$\begin{array}{c ccccccccccccccccccccccccccccccccccc$	T Z Z Z I • • • • •		
	$\begin{array}{c ccccccccccccccccccccccccccccccccccc$	0 0 0 0 0 7 0 7 0 0 0 0 0 N X N N N N X I 0 0 0 0 0 0 0 N X N N N N N N N N N N N	N N N N N N N N N N N
		Z I O O O O O O O O O O O O O O O	
→ → → → → → → → → → → \ \ \ → ◆ ◆ ◆ ◆ ◆ ◆ ◆ \ \ \ \ \	$N \; N \; N \; L \; \Rightarrow \; N \; II \; T \; Z \; Z \; I$	IZIIIOOONNINNDNNNN ZZIOOOIONTIINZZDNN	N N N N N N N N N N N
	$\begin{array}{c ccccccccccccccccccccccccccccccccccc$	ZZZZOOIOTTZZZONNN	
N ◆ N	$\begin{array}{c c} & H \rightarrow N & N & N \rightarrow \rightarrow & \parallel & T & Z & Z \\ \hline & D & H \rightarrow N & L & L & N & \parallel & T & Z & Z \\ \hline \end{array}$	$\begin{array}{cccccccccccccccccccccccccccccccccccc$	
◆ ◆ ◆ ◆ N N L Z Z T T Z N H = ■ ○ ○ ○ * N ◆ ◆ ◆ ◆ ◆ N L L \ Z Z → N * ■ ■ ○ ○ ○ * N ◆	H - 7 7 L L \ T Z Z		N N N N N N N N N N N N N N N N N N N
	$ \begin{array}{cccccccccccccccccccccccccccccccccccc$	• • • • • • • • • • • • • • • • • • •	N N N N N N N N N N N N N N N N N N N
	D BBB * • NNDZZI	• Z Z Z Z Z Z Z T Z Z Z D N X X N N	
	*	T	
< Z *			
	· · · · · · · · · · · · · · · · · · ·	N II T T D D Z Z D D N N N N X X N X	
/		N	N N N N N N N N N N N
	$\rightarrow \rightarrow N N N N N \rightarrow \rightarrow N N N$	$N \xrightarrow{\rightarrow} \xrightarrow{\searrow} \xrightarrow{\searrow} \xrightarrow{\parallel} \xrightarrow{\parallel} N N N N N N N N N N N N N N N N N N N$	
	I N N N N N N N N N N		N N N N N N N N N N N
H H \ N N \ N N N N N N N N N N N N N N	N N II N N N N N N N N N	$\begin{array}{c ccccccccccccccccccccccccccccccccccc$	NANNNNNNN
			N N N N N N N N N N
$ \begin{array}{c ccccccccccccccccccccccccccccccccccc$		N N N N N L N N N N N U N II N N N N N N N N N N N	$N N \times A N N N N N N N N N N N N N N N N N N $
$\begin{array}{c ccccccccccccccccccccccccccccccccccc$		● / N N / Z Z N	N N X U N A A N N N N N
	▶ ♦ ♦ ♦ ♦ ♦ ♦ № № ♦ 	$ \begin{array}{c ccccccccccccccccccccccccccccccccccc$	
		$\Diamond \Diamond N \rightarrow \rightarrow \rightarrow L \square \bigcirc \bigcirc \cap \cap L \land \land N N$	$N \land \land X \land N \land N \lor U \lor U \land N$
N N N N N N N N N N N N N N N N N N N			U ↑ N ↑ ↑ N N X ↑ U % N ↑ ▲ N ↑ ↑ N X N ↑ U ▼ N
$\begin{array}{c ccccccccccccccccccccccccccccccccccc$		N N N N N N N N N N	\wedge L A \wedge \wedge N L \times \wedge U \vee N
♦ ♦ ♦ ♦ ♦ № № ♦ ♦ № № № ♦ ♦ Ⅱ Т Ⅱ Ⅱ № № №		$\begin{array}{c ccccccccccccccccccccccccccccccccccc$	L N ↑ ↑ ↑ A L X U X ▼ N N N N ↑ ↑ A ↑ N U U X ↑ ↑

Page 3 of 4 Position A:2



Page 4 of 4 Position B:2



StitchCraft

Design your own Cross Stitch on Computer!

StitchCraft is the perfect tool for anyone who loves needlework. With StitchCraft you can sew the sample charts provided, easily turn photos into ready-to-sew charts or design your own beautiful charts for cross stitch, tapestry, knitting, rug hooking, beadwork and any other grid-based needlework. StitchCraft is easy-to-use leaving you free to be creative!

Over 120 Sample Charts





StitchCraft comes with over 120 ready to sew charts from top designers like DMC, Coats & Vivienne Garforth. The hardest part is choosing which design to sew first!

Design Charts from Photos



Ever wished you could turn favourite photos into needlework designs? Now it's easy!
StitchCraft will lead you through the options for your new chart, and in minutes it's ready to print out and sew.

Designing Freehand






How about designing your own chart? StitchCraft has an extensive range of easy-to-use tools for designing your own charts. It won't be long before you're designing like a pro too.

STITCHCRAFT ALLOWS YOU TO:

- Design charts using a large range of tools including full stitch, halfstitch & backstitch
- Move, copy, mirror & rotate sections of charts
- View your designs on screen in beautiful lifelike stitches simulated cross stitch, tent stitch, & beads
- View by colour, symbols or both
- Design charts using thread & material colours from on screen catalogs, just like shade cards
- Match any colour to the nearest catalogue number
- Change colours and/or symbols at any stage
- Save cut-outs as library files
- Print charts in symbols or lifelike stitches
- Print the instructions & a key
- Print your designs straight onto material or transfer paper with Stampstitch
- Share your designs with your friends by e-mail
- Also StitchCraft comes with full on-screen tutorial, online help, manual & full technical support Plus loads more...



For more information please visit us at: www.stitchcraft.info